

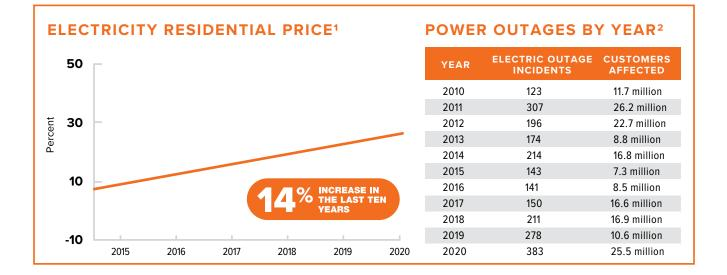




Prepare for Power Outages, Save Money and Power Your Home with the Generac PWRcell[™] Solar + Battery Storage System

Power outages & electricity rates are increasing

The electrical power grid continues to age, making it less reliable and more susceptible to power outages that can leave you without lights, refrigeration, Internet access, and in some areas water.



Additionally, electric utility rates are on the rise, with no relief in sight. In the last 10 years, rates have increased 14%¹. Paying more for electricity can prevent you from investing in the things that matter the most to you, such as:

- Dream vacation
- Home improvement projects
- Financial freedom
- Child's/grandchild's college fund
- Retirement savings

You need an innovative solution that will power your home, lower your monthly electric bill and help you prepare for power outages.

Be Prepared for Power Outages & Save Money with PWRcell

Never be surprised by utility power outages or high electricity bills again when you have the Generac PWRcell, a fully integrated solar + battery storage system. PWRcell provides backup power using stored energy from the sun, which helps you save money.





BACKUP POWER

Provides backup power during utility power outages



SAVINGS POWERED BY THE SUN

Use stored energy from solar panels to power your home, which reduces your electric utility costs*



ENVIRONMENTALLY FRIENDLY

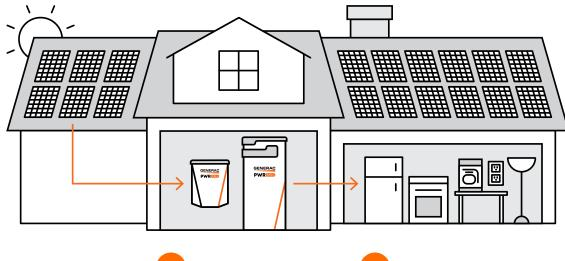
100% emission and fossil fuel free



EASY TO INSTALL

Flexible design allows for indoor and outdoor installation

Here's how it works





PWRcell stores energy from solar panels*



Use stored energy to power your home – day or night



During a utility power outage, the energy stored in PWRcell can also be used to provide backup power, so your family and home stay comfortable and safe



The PWRcell System

If you're looking for a fully-integrated solar + battery storage system, the Generac PWRcell is the right solution for you.

The modular Generac PWRcell system provides at least 9kWh of storage capacity and includes:

- 1 Inverter
- 1 Battery storage cabinet
- 3 Lithium ion battery modules
- 10 Year Limited Warranty

PWRcell pairs with solar panels from most manufacturers. Based on your needs and your budget, installation partners can determine the right panels for your home.



Outdoor Rated Battery

Storage Cabinet

Lithium Ion Battery Modules



Inverter



Solar Panels



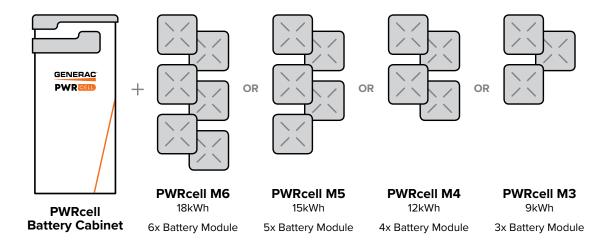
Included with the PWRcell!

partners can determine the right panels for your ho

CUSTOMIZABLE OPTIONS & EASY INSTALLATION

The Generac PWRcell features a modular design that allows you to expand your storage capacity as your power needs evolve. This flexibility allows you to start out with a 9kWh solar + battery storage system and expand in increments of 3kWh, up to 36kWh with two battery cabinets.

PWRcell's flexible design allows for indoor and outdoor installations. Best of all, each component from the batteries to the inverter, down to the rapid shutdown device and solar array performance optimizers, are designed by Generac to work seamlessly together, making PWRcell easier and faster to install.



Why PWRcell?

PWRcell outshines the competition

PWRcell offers 30% more power output than our competitors,* and it offers more storage capacity, so you can run more than just the essentials. By not sacrificing comfort or convenience, PWRcell keeps your home a sanctuary during a power outage. Plus, you'll also save on utility bills because you can power more with free sunshine.

		PWRcell	Powerwall+**	% More
Stores more sunshine	Usable storage capacity [kWh]	18	13.5	33%
More on-grid power	Maximum continuous power on-grid [kW]†	7.6	5.8	31%
More off-grid power	Maximum continuous power off-grid [kW] ⁺	9	7	29%

*Figure based on single storage cabinet of battery modules. **Tesla specifications per Tesla Powerwall specification sheet † Battery only, no contribution from solar.

Save thousands with PWRcell







\$64,217* in savings over 25 years!

 ${}^*\!\!Excludes\ repair\ or\ replacement\ of\ components\ outside\ of\ warranty.$

**Not everyone is eligible for the federal and state tax credits/rebates or can use them. Please consult your tax or legal professional for more details.

Assumes a 25-year loan with a 4% fixed interest rate with a principal of \$43,544. This is not an offer for financing. For special financing, contact a Generac installer.

1	Cost &	Savings Breakdown
1	\$20K	9kW PWRcell System Cost of installation included
	\$23K	Solar Panels Cost of 22 solar panels (7.7 kWh) and installation
	\$350	Monthly Utility Bill Home without solar + storage
\$	\$191	Monthly Utility Bill with Solar Storage Plus equipment financing
\$	\$159	Monthly Savings Estimated savings per month
	26%	Solar Tax Credit That can be claimed by installing solar by the end of 2022

*Monthly electric utility bill per month based on a customer testimonial. Example based on a 3,000-square foot home in San Diego, CA. Savings and system production will vary based on final design, utility rates, and household energy usage. The actual savings vary based on a number of factors, including weather, shading from growing trees, system components, future electricity use, and the fluctuation of the price of electric in the utility district. Assumes an annual electric utility rate increase of 2.39% (Source: U.S. Energy Information Administration).

GENERAC[®] **PWRVIEW** HOME ENERGY MONITORING

Save even more on your monthly electric utility bill with the PWRview Home Energy Monitoring System. Using the PWRview app, you can easily access your home's energy information from your smartphone, tablet or computer.

With PWRview, your energy information is right at your fingertips. You can:

- See real-time energy usage at a glance
- Better understand your home's energy profile
- Access daily energy intelligence & insights including daily consumption, solar generation and battery usage, as well as bill estimates and savings
- Eliminate surprises with detailed bill tracking, forecast and history





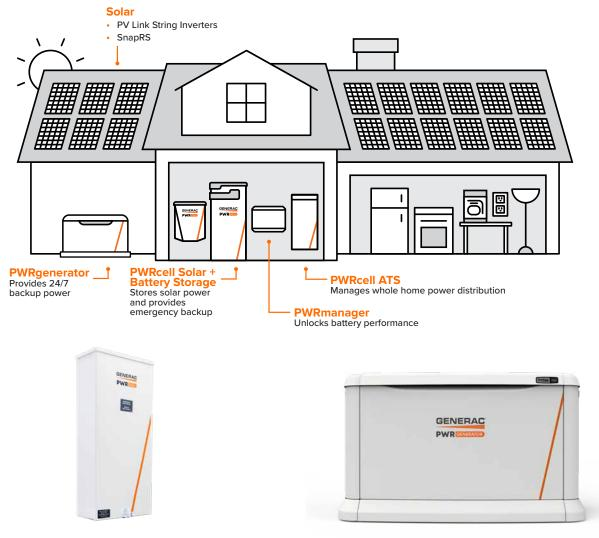


Whole home power outage protection

Power outages are unpredictable, inconvenient and disruptive. They are also occurring more frequently and lasting longer. During a power outage, there are no lights, no refrigeration, no Internet access, and in some areas, no water. But when you have PWRcell, you stay comfortable and safe, and your home is your sanctuary.

When PWRcell is paired with the PWRcell[™] Automatic Transfer Switch (ATS) and Smart Management Modules (SMMs), your system will automatically send power to the appliances that need it most, allowing you to power more than just the essentials during a utility power outage. This complete system can generate 80% more continuous power than competitive units.

To further strengthen the whole-home capabilities of the PWRcell system, Generac has also introduced the PWRgenerator and PWRmanager. PWRgenerator is a DC-coupled backup generator designed to recharge your PWRcell batteries, while PWRmanager, is an advanced load management system designed to increase the performance of your battery.



Automatic Transfer Switch

An integrated solar + battery storage system with load management for whole home coverage is made easy with the PWRcell[™] Automatic Transfer Switch (ATS). Power your home and manage up to four individual HVAC (24 Vac controlled) loads with the PWRcell ATS.

PWRgenerator

When sunlight is unavailable or insufficient, the DCcoupled PWRgenerator rapidly recharges PWRcell's batteries to keep the home powered long-term when there's a utility power outage.



Advanced Load Management

PWRmanager

The PWRmanager advanced load management device adds unbeatable flexibility and value to the PWRcell System. Controlled via the user-friendly PWRview app, PWRmanager gives the homeowner access to choose what loads they want to power during an outage while automatically managing those loads to conserve energy and extend your system's battery life to last through the outage.



Load Management

Smart Management Modules

Generac's Smart Management Modules (SMMs) allow PWRcell to make the most of its leading backup power capabilities and capacity by helping to prevent system overload and allowing lockout of select connected loads for power usage management during a utility outage.



PV Link Optimizer

Each PV Link allows you to connect 2 to 9 solar PV modules, enabling you to build a flexible, easy-to-install solar array.



SnapRS Rapid Shutdown Device

SnapRS is an in-line disconnect device that helps to satisfy module-level rapid shutdown requirements.

SOLAR PANEL CAPABILITY

The PWRcell system can be paired with most DC solar panels (sold separately).

100% NATIONAL ELECTRIC CODE (NEC) COMPLIANT

SnapRS and PV Link Optimizers meet NEC 2017 and NEC 2020 PV rapid shutdown requirements.

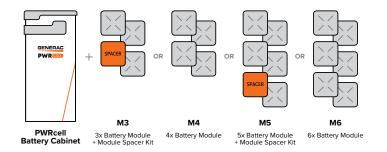
SAFE

SnapRS and PV Link Optimizers are listed to UL 1741 and rapid shutdown compliant. PV Link helps to further protect equipment by automatically detecting arc and ground faults.

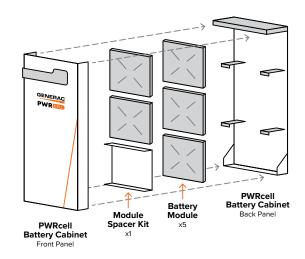
Overview of technical specifications

PWRcell [™] BATTERY CONFIGURATIONS	M3	M4	M 5	M6
BATTERY MODULES:	3	4	5	6
USABLE ENERGY ¹ :	9 kWh	12 kWh	15 kWh	18 kWh
NOMINAL CONT. AC POWER ^{1,2} :	3.4 kW	4.5 kW	5.6 kW	6.7 kW
MAX. AC POWER ^{1,3} :	4.5 kW	6 kW	7.5 kW	9 kW
NOMINAL CONT. DC (CHARGE/DISCHARGE) - A:	11.6	15.5	19.4	23.3
PEAK MOTOR STARTING CURRENT (2 SEC) - A, RMS:	25	33	42	50
COMPATIBLE BATTERY MODULES ⁴ :	Generac PWRcell E	X 3.0 kWh, Generac PWRcel	I DCB 3.0 kWh, Generac PWR	cell DCB 2.85 kWh
REbus [™] VOLTAGE - INPUT/OUTPUT:		360-4	20 VDC	
NOMINAL VOLTAGE:	380 VDC			
DC-DC ROUND-TRIP EFFICIENCY:	96.5%			
MAXIMUM AMBIENT OPERATING TEMPERATURE:	14 TO 122 °F (-10 TO 50 °C)			
OPTIMAL AMBIENT OPERATING TEMPERATURE:	41 to 104 °F (5 to 40 °C)			
MAXIMUM INSTALLATION ALTITUDE - FT (M):	6560 (2000)			
DIMENSIONS, L x W x H - IN (MM):	22" x 10" x 68" (559 x 254 x 1727)			
WEIGHT, ENCLOSURE - LB (KG):		115	(52)	
WEIGHT, INSTALLED W/ DCB MODULES - LB (KG):	280 (127)	335 (152)	390 (177)	445 (202)
WEIGHT, INSTALLED W/ EX MODULES - LB (KG):	287 (130)	344 (156)	401 (182)	459 (208)
WEIGHT, ACCESSORY MOUNTING HARDWARE - LB (KG):		21	(10)	
ENCLOSURE TYPE:		Тур	e 3R	
WARRANTY - LI-ION MODULES:	10 Years, (7.56MWh)			
WARRANTY - ELECTRONICS AND ENCLOSURE:	10 Years			
COMMUNICATION PROTOCOL:	REbus™ DC Nanogrid™			
SEISMIC RATING:	IEEE 693-2018 (HIGH)			
COMPLIANCE:	UL 9540, UL 9540A ⁵ , UL 1973, UL 1642, CSA 22.2 #107.1			

BATTERY CONFIGURATION GUIDE



BATTERY CABINET ASSEMBLY



PWRcell[™] INVERTER

I WRECH INVERTER	
ISLANDING ¹ :	Yes
GRID SELL:	Yes
SELF CONSUMPTION:	Yes
PRIORITIZED CHARGING FROM RENEWABLES:	Yes
GRID SUPPORT - ZERO EXPORT:	Yes
ESS PCS OPERATION MODES (IMPORT ONLY, EXPORT ONLY):	Yes
SUPPORTED COMMUNICATION INTERFACES:	REbus™, CANbus, Ethernet
SYSTEM MONITORING:	PWRview [™] Web Portal and Mobile App
BACKUP LOADS DISCONNECT ¹ :	Yes, 50 A Circuit Breaker
INVERTER BYPASS SWITCH:	Automatic
WARRANTY:	10 Years
SAFETY:	UL 1741 SA, CSA 22.2, UL 1998
GRID CONNECTION STANDARDS:	IEEE 1547, Rule 21, Rule 14H, CSIP, UL 1741 PCS CRD (Import Only, Export Only)
EMISSIONS:	FCC Part 15 Class B

ENCLOSURE KNOCKOUTS - QTY, SIZE - IN (MM):	6 x Combo 3/4" x 1" (19 x 25.4) 7 x Combo 1/2" x 3/4" (12.7 x 19)
DIMENSIONS L x W x H - IN (MM):	24.5" x 19.25" x 8" (622.3 x 488.9 x 203.2)
WEIGHT - LB (KG):	62.7 (28.4)
COOLING:	Forced convection
AUDIBLE NOISE:	< 40 dBA
OPERATING TEMPERATURE - FAHRENHEIT (CELSIUS):	-4 to 122 °F (-20 to 50 °C) ²
	-4 to 122 °F (-20 to 50 °C) ² NEMA 3R
FAHRENHEIT (CELSIUS):	· · · ·
FAHRENHEIT (CELSIUS): PROTECTION RATING:	NEMA 3R

¹3Ø inverters offer islanding for 1Ø loads.

²Includes ambient temperature rising from inverter operation. Reduced power at extreme temperatures.

³Values provided for PV-only or small storage systems. Additional PV power is permissible if sufficient battery storage capacity is installed.

Specifications listed in this document are achieved with firmware version 13290 or greater. Confirm inverter has latest firmware to ensure full performance.

AC OUTPUT/GRID-TIE	MODEL XVT076A03	MODEL X11402
CONT. GRID-TIED AC POWER @ 50°C (122°F):	7600 W	11400 W
AC OUTPUT VOLTAGE:	120/240, 1Ø VAC	120/208, 3Ø VAC
AC FREQUENCY:	60 Hz	
MAXIMUM CONTINUOUS OUTPUT CURRENT:	32 A, RMS	
GROUND-FAULT ISOLATION DETECTION:	Included	
CHARGE BATTERY FROM AC:	Yes	
THD (CURRENT):	< 2%	
TYPICAL NIGHTTIME POWER CONSUMPTION:	< 7 W	

AC OUTPUT/ISLANDED	MODEL XVT076A03	MODEL X11402	
MAX. CONT. ISLANDED AC POWER WITHOUT AN EXTERNAL TRANSFER SWITCH4:	7600 W		
MAX. CONT. ISLANDED AC POWER W/ EXTERNAL TRANSFER SWITCH AND SINGLE 6 MODULE BATTERY CABINET ⁵ :	9000 W		
MAX. CONT. ISLANDED AC POWER W/ EXTERNAL TRANSFER SWITCH AND 2 BATTERY CABINETS (8 MODULES MINIMUM) ² :	11000 W	9600 W-11000 W*	
PEAK MOTOR STARTING CURRENT (2 SEC):	50 A, RMS		
AC BACKUP OUTPUT VOLTAGE:	120/240, 1Ø VAC 120/208, 1Ø VAC		
AC FREQUENCY:	60 Hz		
THD (VOLTAGE):	< 2%		
ALLOWABLE SPLIT PHASE IMBALANCE:	Up to 30%		

DC INPUT	MODEL MODEL XVT076A03 X11402	
DC INPUT VOLTAGE RANGE:	360-420 VDC	
NOMINAL DC BUS VOLTAGE:	380 VDC	
DC DISTRIBUTION INPUT BREAKERS:	4 x 2P30 A	
MAX INPUT CURRENT PER DC INPUT:	30 A	
REVERSE-POLARITY PROTECTION:	Yes	
TRANSFORMERLESS, UNGROUNDED:	Yes	
DC BUS EXPORT FUSES (+/-):	40 A	
2-POLE DISCONNECTION:	Yes	

EFFICIENCY	MODEL XVT076A03	MODEL X11402
PEAK EFFICIENCY:	97.3%	97.7%
CEC WEIGHTED EFFICIENCY:	96.5%	97.5%

⁴When islanded, continuous power output is restricted to 7.6kW unless backup power is routed through an external transfer switch.

⁵Peak performance, values provided for 40°C (104°F).

*In Island mode X11402 protected loads only supply 2 phases 120 VAC L-N, 208 L-L which results in lower power than in grid tied 3 phase mode. The low value of the range is for full L-L loading while high value of the range is full L-N loading

PWRCELL [®] OUTDOOR RATED BATTERY CABINET				
BATTERY MODULE SERIES:		3.0 kWh DCB / 3.0 kWh EX		
BATTERY MODULES:	3	4	5	6
USABLE ENERGY:	9 kWh	12 kWh	15 kWh	18 kWh
NOMINAL CONT. AC POWER ¹ :	3.4 kW	4.5 kW	5.6 kW	6.7 kW
MAX. CONT. AC POWER ² :	4.5 kW	6 kW	7.5 kW	9 kW
NOMINAL CONT. DC (CHARGE/DISCHARGE) - A:	11.6	15.5	19.4	23.3
PEAK MOTOR STARTING CURRENT (2 SEC) - A, RMS:	25	33	42	50
REbus™ VOLTAGE - INPUT/OUTPUT:		360-4	20 VDC	
NOMINAL VOLTAGE:		380	VDC	
DC-DC ROUND-TRIP EFFICIENCY:	96.5%			
MAXIMUM AMBIENT OPERATING TEMPERATURE:	14 TO 122 °F (-10 TO 50 °C)			
OPTIMAL AMBIENT OPERATING TEMPERATURE:	41 to 104 °F (5 to 40 °C)			
MAXIMUM INSTALLATION ALTITUDE - FT (M):		9834 (3000)		
DIMENSIONS, L x W x H - IN (MM):		22" x 10" x 68" (559 x 254 x 1727)	
WEIGHT, ENCLOSURE - LB (KG):		115	(52)	
WEIGHT, INSTALLED W/ DCB MODULES - LB (KG):	280 (127)	335 (152)	390 (177)	445 (202)
WEIGHT, INSTALLED W/ EX MODULES - LB (KG):	287 (130)	344 (156)	401 (182)	459 (208)
WEIGHT, ACCESSORY MOUNTING HARDWARE - LB (KG):		21	(10)	
ENCLOSURE TYPE:		Тур	e 3R	
WARRANTY - LI-ION MODULES:	10 Years, (7.56MWh)			
WARRANTY - ELECTRONICS AND ENCLOSURE:		10 Years		
COMMUNICATION PROTOCOL:	REbus™ DC Nanogrid™			
SEISMIC RATING:	IEEE 693-2018 (HIGH)			
COMPLIANCE:		UL 9540, UL 1973, UL	1642, CSA 22.2 #107.1	

¹Average AC power over a complete discharge cycle ²Peak Performance, values provided for 40°C (104°F) Note: Charge/discharge rate may be reduced at temperature extremes

SnapRS [™] (APKE00011)	
PV MODULE MAX VOC:	75 V
EFFICIENCY:	99.8% ³
MAX INPUT CURRENT:	13 A
MAX TOTAL QTY IN SUBSTRING:	10
SHUTDOWN TIME:	< 10 Seconds
ENCLOSURE RATING:	NEMA 6P
OPERATING TEMPERATURE - FAHRENHEIT (CELSIUS):	-40 to 158 °F (-40 to 70 °C)
CERTIFICATIONS:	UL1741
PROTECTIONS:	PVRSE
WARRANTY:	25 Years

³When used with a 50V panel

PWRcell [™] AUTOMATIC TRANSFER SWITCH	CXSC100A3	CXSW100A3	CXSW200A3
AMPS:	100	100	200
VOLTAGE:	120/240 1Ø	120/240 1Ø	120/240 1Ø
LOAD TRANSITION TYPE (AUTOMATIC):	Open Transition	Open Transition Service Rated	Open Transition Service Rated
ENCLOSURE TYPE:	NEMA 3R	NEMA 3R	NEMA 3R
COMPLIANCE:	UL 1008	UL 1008	UL 1008
WITHSTAND RATING (AMPS):	10,000	10,000	20,000
LUG RANGE:	1/0 - #14	1/0 - #14	250 MCM - #6

SMART MANAGEMENT MODULES	50 AMP (G0070000)	100 AMP (G0070060)
POWER SUPPLY SOURCE:	240 VAC (FROM LINE INPUT)	240 VAC (FROM LINE INPUT)
CONTACTOR VOLTAGES:	220/240 VAC	220/240 VAC
RESISTIVE AMPS:	50	100
PV Link [™] (APKE00010)		
RATED POWER4:	2500W	
PEAK EFFICIENCY:	99%	
MPPT VOLTAGE RANGE:	60-360 VMP	
MAX INPUT VOLTAGE:	420 VOC; max when cold	
MAX OUTPUT:	420 VOC	
NOMINAL OUTPUT (REbus™):	380 VDC	
MAX OUTPUT CURRENT (CONTINUOUS):	8 A	
MAX OUTPUT CURRENT (FAULT):	10 A	
MAX INPUT CURRENT (CONTINUOUS):	13 A @ 50°C, 10 A @ 70°C	
MAX INPUT SHORT CIRCUIT CURRENT (ISC):	18 A	
STANDBY POWER:	<1W	
PROTECTIONS:	Ground-fault, Arc-fault (Arc-fault Type 1 AFCI, Integrated), PVRSE	
MAX OPERATING TEMP: FAHRENHEIT (CELSIUS)	158 °F (70 °C)	
SYSTEM MONITORING:	PWRview™ Web Portal and Mobile App	
ENCLOSURE:	Туре 4Х	
COMPLIANCE:	UL 1741, CSA 22.2	
WARRANTY:	25 Years	

PWRcell [™] DCB BATTERY MODULE	
NOMINAL VOLTAGE:	46.8 VDC
USABLE CAPACITY @ TYPICAL VOLTAGE:	3.00 kWh
MAXIMUM AMBIENT OPERATING TEMPERATURE ⁵ :	14 to 122 °F (-10 to 50 °C)
RECOMMENDED AMBIENT OPERATING TEMPERATURE ⁵ :	41 to 104 °F (5 to 40 °C)
RECOMMENDED STORAGE TEMPERATURE ⁵ :	68 °F (20 °C)
SCALABILITY:	3-6 pcs in series
DIMENSIONS, L x W x H - IN (MM):	17.3" x 17.7" x 3.3" (440 x 450 x 84)
WEIGHT - LB (KG):	55 (25)
BATTERY CHEMISTRY:	Nickel Manganese Cobalt (NMC)
WARRANTY:	10 years or 7.56MWh Throughput (per module)

⁴PV Link can tolerate higher than rated power at its input if Max Input Voltage and Short Circuit Current specifications are not exceeded ⁵Charge/discharge rate may be reduced at temperature extremes

EX BATTERY MODULE	
NOMINAL VOLTAGE:	43.2 VDC
USABLE CAPACITY @ TYPICAL VOLTAGE:	3.00 kWh
MAXIMUM AMBIENT OPERATING TEMPERATURE RANGE:	14 to 122 °F (-10 to 50 °C)
OPTIMAL AMBIENT OPERATING TEMPERATURE:	41 to 104 °F (5 to 40 °C)
STORAGE TEMPERATURE RANGE:	68 °F (20 °C)
SCALABILITY:	3-6 pcs in series
DIMENSIONS, L x W x H - IN (MM):	17.3" x 17.7" x 3.5" (440 x 450 x 88)
WEIGHT - LB (KG):	58.6 (26.6)
BATTERY CHEMISTRY:	Lithium Nickel Manganese Cobalt (NMC)
WARRANTY:	10 years or 7.56MWh Throughput (per module)

Note: Charge/discharge rate may be reduced at temperature extremes

PWRmanager		
NO. OF 120 V RELAYS	12	
HVAC RELAYS	2	
CURRENT RATING	60 Amps per relay	
CONNECTIONS	WiFi, Ethernet	
DIMENSIONS, L X W X H - IN (MM):	17.7" x 12.2" x 5.5" (449.58 x 309.88 x 139.7)	
WEIGHT - LB (KG):	13.23 (5.2)	
COMPLIANCE	UL-916, FCC, IC, Surge IEC 61000-4-5	
ENCLOSURE	NEMA 3R	
WIRE GAUGE	#14 to #6 AWG	
OPERATING TEMPERATURE	-40°F to + 122°F (-40°C to + 50°C)	
WARRANTY	10 YEAR LIMITED	

PWRgenerator			
RATED MAXIMUM CONTINUOUS POWER CAPACITY, DC (LP):		9,000 W	
RATED MAXIMUM CONTINUOUS POWER CAPACITY, DC (NG):		9,000 W	
I/O (OUTPUT POWER FORMAT):		Rebus DC 380V	
ONBOARD BATTERY REQUIREMENT (NOT INCLUDED):		TTERY REQUIREMENT (NOT INCLUDED): 12 V, Group 26R 540 CCA Minimum	
UNIT WEIGHT (LB/KG):		416 / 189	
DIMENSIONS (L X W X H) IN/CM:		48 x 25.1 x 28.6 / 121.9 x 63.8 x 72.6	
SOUND OUTPUT, DB(A) AT 23 FT (7M) WITH GENERATOR OPERATING AT NORMAL LOAD:		61 dBA	
SOUND OUTPUT, DB(A) AT 23 FT (7M) WITH GENERATOR OPERATING AT LOW-SPEED EXERCISE MODE:		51 dBA	
EXERCISE DURATION AND FREQUENCY:		5 Min, Once per Month	
FUEL CONSUMPTION***:		1.5 / 51.6 @ 1/2 Load	
	NATURAL GAS*:	2.5 / 88.9 @ Full Load	
		0.5 / 2.0 / 20.0 @ 1/2 Load	
	PROPANE**:	0.9 / 3.4 / 33.0 @ Full Load	
COMPLIANCE CERTIFICATIONS:		UL2200, NEC 445.18, 110.25, CSA C22.2 NO. 100-14, EPA (PART 90 PHASE 1), NEMA, IFGC 301.5, ISO 9001, SWRI – MIN. 18" STRUCTURE OFFSET, NFPA 37, ISTA 3B	
		EQUIDS Duntime	

SERVICE INTERVAL:

500 HRS Runtime

SAVINGS POWERED BY THE SUN

WWW.GENERAC.COM

Generac Power Systems, Inc. S45 W29290 Hwy. 59, Waukesha, WI 53189

www.Generac.com | 888-GENERAC (436-3722)

201902808 REV 8/21

©2020 Generac Power Systems. All rights reserved. Specifications are subject to change without notice.

